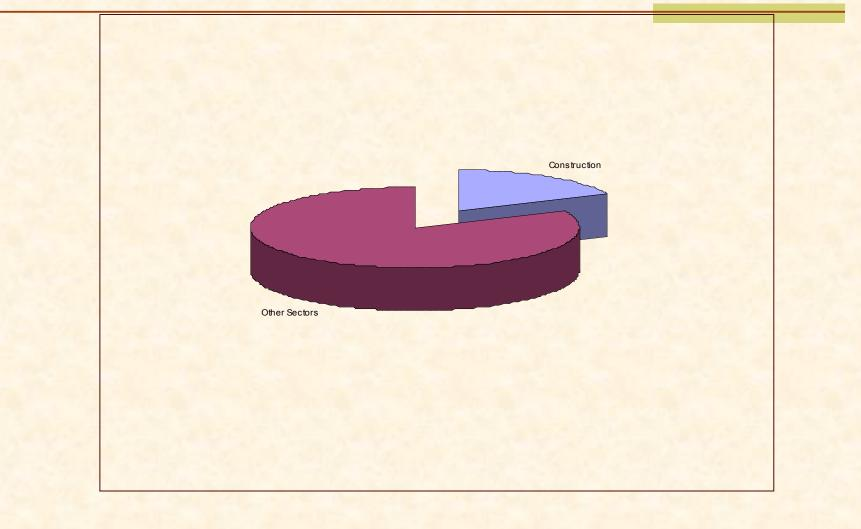
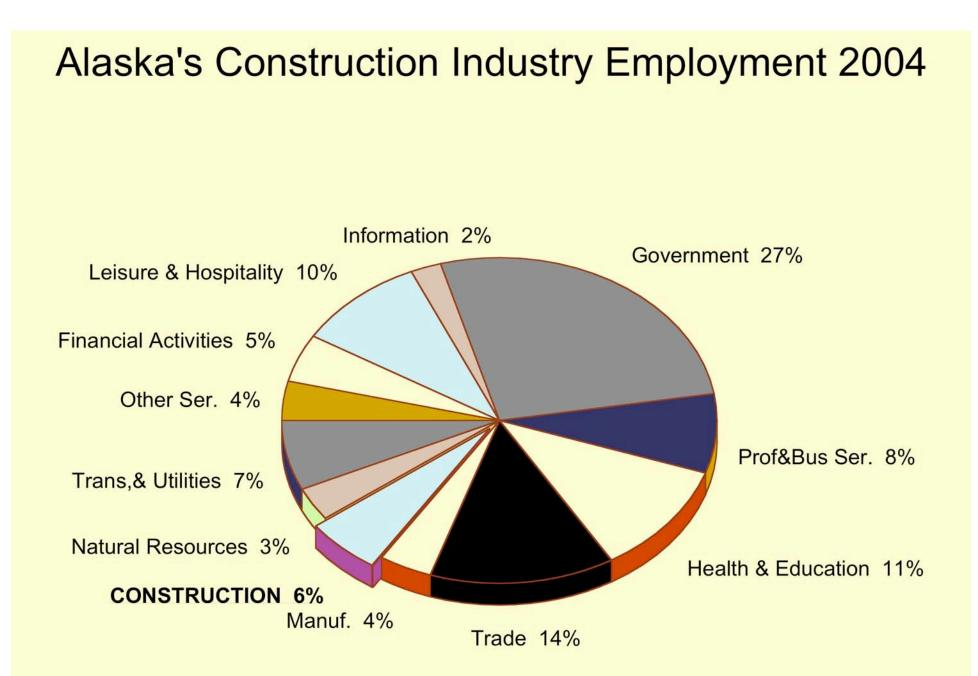
Alaska's Skilled Laborers Are there enough?

Richard Cattanach Associated General Contractors of Alaska

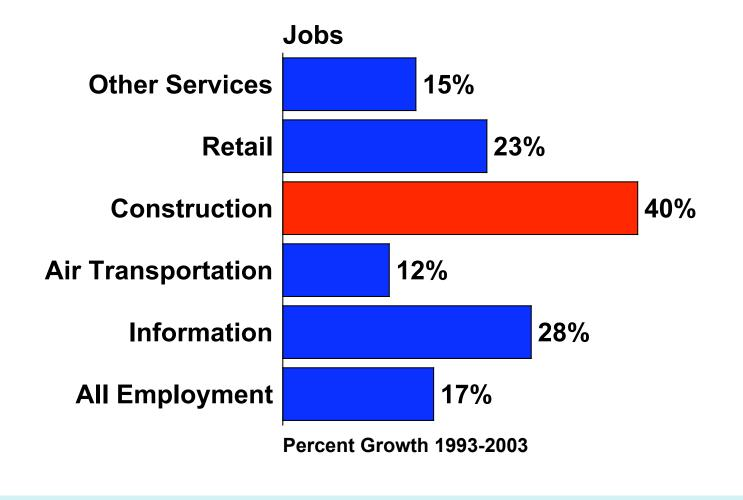
Alaska Construction Spending 2005





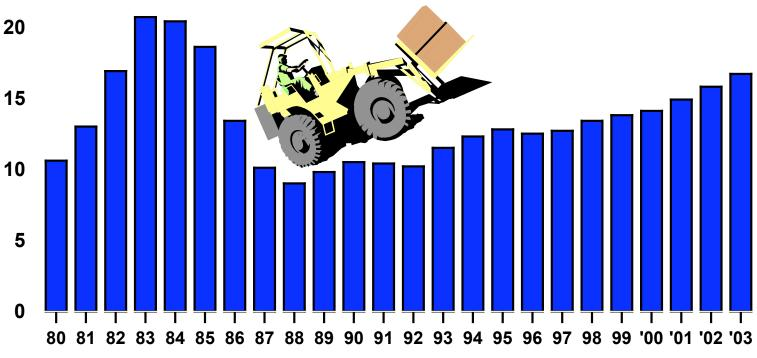
Source: Alaska Department of Labor and Workforce Development, Research and Analysis.

Construction has been one of the State's Stars Over the Past Decade



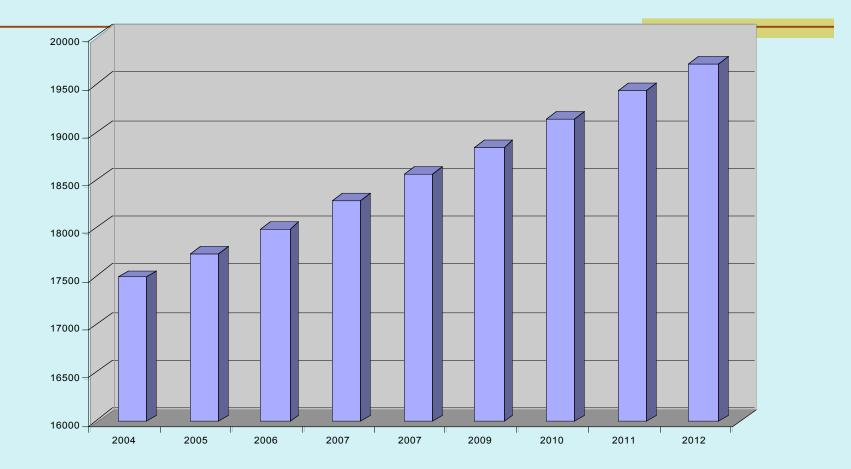
Alaska's Construction Industry The Picture of Stability Since 1989

average annual employment (thousands) 25



Source: Alaska Department of Labor and Workforce Development, Research & Analysis Section

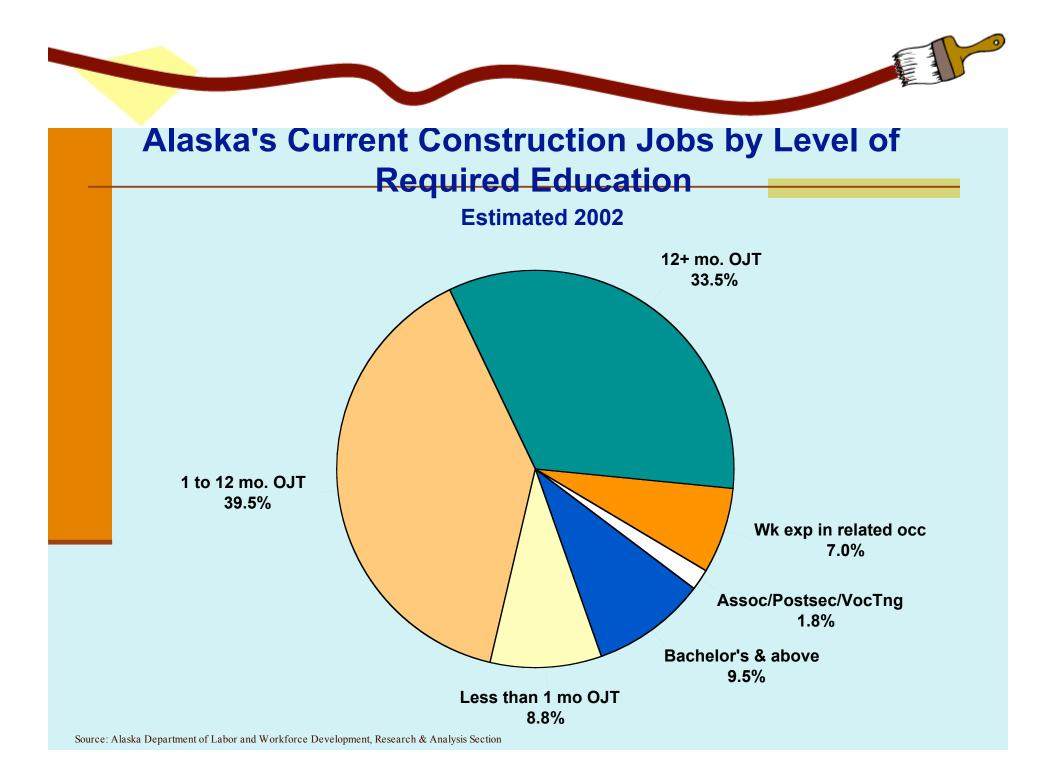
Projected Labor Employment



Construction Pays High Wages



Source: Alaska Department of Labor and Workforce Development, Research and Analysis Section



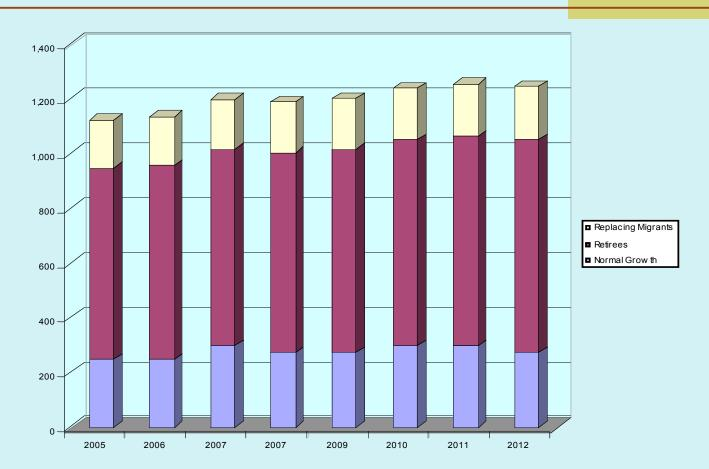
	Non-Resident Workers	Workers 45+
	% ⁰ 13	°∕₀ ¹⁴
Carpenters	17.4	30.1
Construction Laborers	16.8	22.6
Electricians	19.5	31.4
Plumbers, Pipefitters, and Steamfitters	17.6	29.2
Operating Engineers and Other Construction		
Equipment Operators	17.2	45.2
Construction Managers	16.7	56.3
Truck Drivers, Heavy & Tractor-Trailer	14.7	42.2

Projected Labor Growth

1,200 1,000 Replace Retirees Projected Grow th

Projected Labor Growth


Projected Labor Growth – Including Migrants



Labor Needs Relative to High School Graduates

7,000
2,100
4,900
1,125

Percentage of New Graduates Needed <u>23%</u>



Source: Alaska Department of Labor and Workforce Development, Research and Analysis.

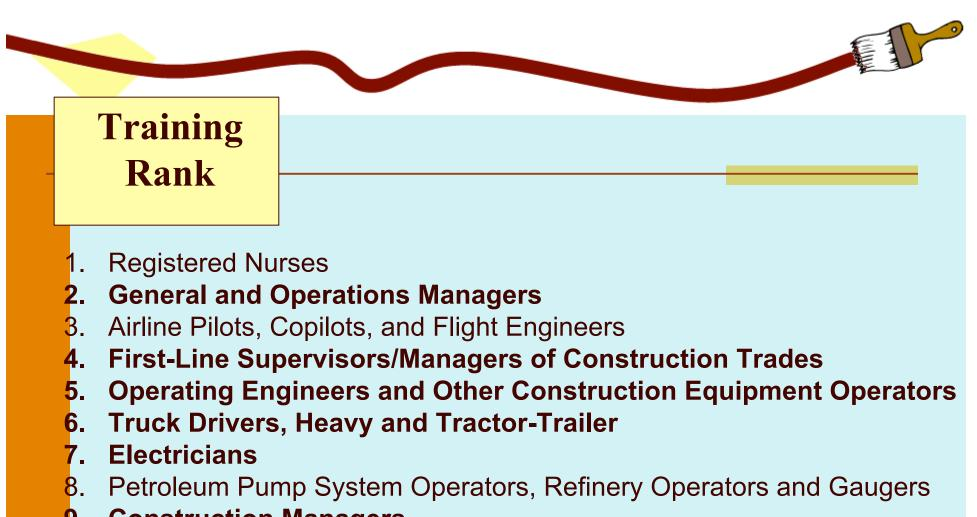
Advantages of Construction

Job opportunities are expected to be excellent in the construction industry, especially for workers with training and experience.

Opportunities will result from both newly created positions and the need to replace existing workers.

Seven of the top ten occupations ranked for training priority – across all industries -- are found in construction.

Workers in construction have relatively high hourly wages.



- 9. Construction Managers
- **10. Carpenters**

Bolded Occupations are those found in the construction industry.

Potential Labor Shortages

Craft	Current	Pipeline
Plumbers, Pipefitters	868	450
Equipment Operators	774	2,100
Truck Drivers	293	1,700
Laborers	1,590	1,300

Potential Labor Shortages

Plumbers & Pipefitters52%Equipment Operators271%Truck Drivers580%Laborers82%

What's Being Done

- Current Apprenticeship Programs
 - 120 Completed Training in 2003
 - 10% of Need
- State Efforts

No long term strategy in place

\$20 million training funds for Gas line

- AGC Efforts
 - Build Up
 - NCCER
 - UAA